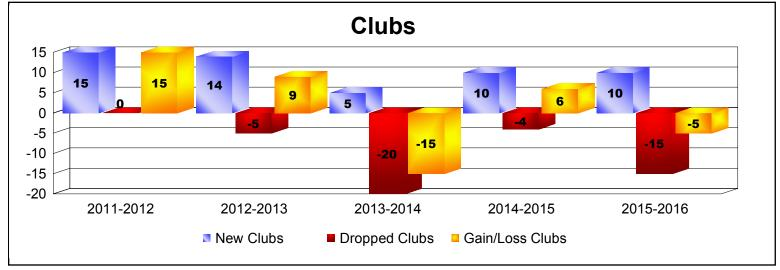
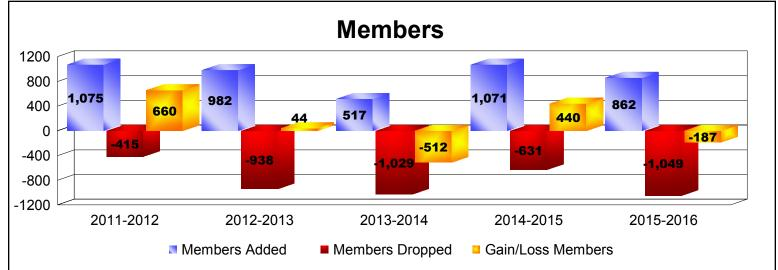
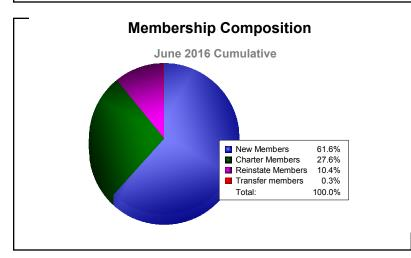
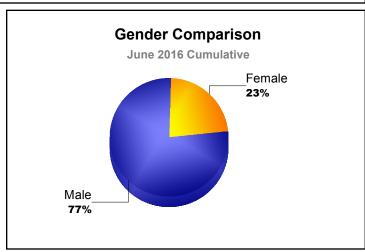
District 322C3 As of June 2016 Cumulative

Year	New Clubs	Dropped Clubs	Gain/ Loss Clubs	New Members	Charter Members	Reinstate Members	Transfer Members	Total Member Added	Total Members Dropped	Gain/ Loss Members
2011-2012	15	0	15	579	329	165	2	1075	-415	660
2012-2013	14	-5	9	462	356	154	10	982	-938	44
2013-2014	5	-20	-15	295	148	73	1	517	-1029	-512
2014-2015	10	-4	6	517	410	26	118	1071	-631	440
2015-2016	10	-15	-5	531	238	90	3	862	-1049	-187
Average	11	-9	2	477	296	102	27	901	-812	89









MBR0065 Page 1 of 1 9/15/2016 10:43:29AM